

RAFIX 22 QR, switching element, cage clamp terminal, silver, without coupling, 1 NC



fields of application

- > Measurement-control-regulation
- > Electrical engineering
- > Mechanical and system engineering
- > Vehicle construction

special features

- > Switching elements with cage clamp connection
- > Connection with cage clamp: Insert screwdriver (open terminal), insert cable, pull out screwdriver (terminal closes)
- > Time and material savings due to elimination of ferrules for stranded wires
- > Rigid wires and stranded wires can be
- > Less wiring effort by inserting the cables from the rear, as no bending of the wires
- > Disassembly by loosening the bayonet lever of the coupling









5.00.100.144/0000



description

RAFIX control units are modular units consisting of several parts. In the RAFIX 22 QR family, they always consist of an actuating element, coupling, and switching element, or of a light attachment, coupling, and lamp socket. For assembly, the switching elements and lamp holders are first snapped into the coupling. Then this unit is snapped onto the actuating element or the signal lamp. To release, a bayonet lever must be actuated.

For illuminable actuators and indicator lights, please use a lamp socket / LED element as the middle element in the coupling.

Switching elements marked in different colors prevent confusion in the bearing and when connecting:

- > 1/2 NC contacts = 1/2 red side cover
- > 1/2 normally open contacts = 1/2 green side covers
- > 1 NC and 1 NO contact = 1 red and 1 green side cover
- > Silver contacts = housing base color black
- > Gold contacts = housing base color gray
- > Lamp socket and LED element = completely black
- > The connections belonging to a pair of contacts are marked in color on the connection side and provided with contact identification numbers: 1-2 = NC contact, 3-4 = NO contact
- > Sicheres Schalten durch Silberkontakte (max.400 V)
- > Lieferumfang ohne Kupplung, bitte separat bestellen

technical data

> general		
Color	black	direct links
Operating temperature, min.	-25 °C	> RAFI eCatalog
Storage temperature, min.	-40 °C	
Operating temperature, max.	70 °C	
Storage temperature, max.	80 °C	
illuminated	No	
Packaging unit	10 pcs.	
net weight	13 g	
Operating life electrical	70.000 (10A / 250V AC) cycles	
	200.000 (5A / 250V AC) cycles	
B10 electrical	90.000 (10A / 250V AC) cycles	
	210.000 (5A / 250V AC) cycles	
	515.000 (2A / 250V AC) cycles	
Environment resistance	IEC 60068-2-14	
	IEC 60068-2-30	
	IEC 60068-2-33	
	IEC 60068-2-78	
Shock resistance according to	15 g at 11 ms amplitude semi-sinusoidal	
standard IEC 60068-2-27		
Vibration-resistance according to	5 g at 10 - 500 Hz	
standard IEC 60068-2-6		

The information in this data sheet only contains general descriptions and / or performance features, which may not apply precisely as described to the respective application, and which my change due to further product enhancements. The technical data, illustrations and other information about our products are the mere results of individual technical testing. These descriptions and other product features are only binding if they expressly agreed upon at the time of the conclusion of a binding contract. In all other cases, we reserve the right to make technical changes as well as changes of availability. Pictures and other graphic illustrations are approximations only. All product names may be trademarks or brand names of the RAFI Group or any other sub-supplier of RAFI. The use of such by any third parties for their own purposes may infringe the rights of the respective entity holding those rights.

date: Oct 28, 2021 page: 2/4

RAFI GmbH & Co. KG

5.00.100.144/0000



MOQ order 10 pcs.

Pollution degree acc. to DIN EN

61010-1

RoHS compliant Yes **REACH** compliant Yes

> mounting diameters

Mounting depth 56.4 mm Outside dimension, length 49.9 mm Outside dimension, width 39.5 mm Outside dimension, height 30 mm

> mechanical data

100 N Operating force, max. 1 NC Contact function

Contact system Bridge contact

Silver Contact material Latching Fixing

Terminal on the rear Cage tension clamp

> electrical data

Rated insulation voltage 400 V 6,000 V Rated surge voltage Voltage type AC/DC Rated operating voltage 10-400 V Power loss 2 W

Category of use AC-15 / B300 400 V / 3,5 A (IEC 60947)

Categories of use AC-15 / B300

DC-13 / Q300

Pollution degree 3

Category of use DC-13 / Q300 240 V / 0,27 A (IEC 60947)

1,000 A Conditional short circuit current Maximum connection cross 0.75 mm²

section

Minimum connection cross 0.2 mm²

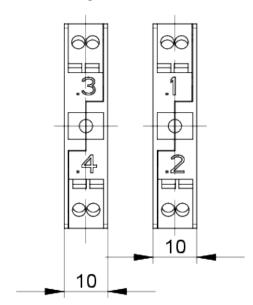
section

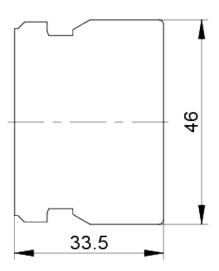
5.00.100.144/0000

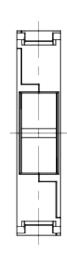


drawings

Dimensioned drawing







Dimensioned drawing

