AC-DC Power Supplies



150 Watts

- Medical & IT Safety Approvals
- Home Healthcare approval
- Energy Efficiency Level VI & EU CoC Tier 2 Compliant
- 4th Edition Medical EMC
- IP32 Environmental Rating
- Class I and Class II Versions
- <0.15 W Standby Power
- 0 °C to 60 °C Operation
- Low Earth Leakage Current
- 3 Year Warranty



Dimensions:

3. Power de-rated <100 VAC for 12 & 15 V models, refer to input specifications.

7.323 x 2.843 x 1.496" (186.0 x 72.0 x 38.0 mm)

The ALM150 series of medical external power supplies is fully approved to international medical & IT safety standards. It has been designed with very high efficiency and low standby power, enabling it to meet the latest environmental legislation. The unit has a fully sealed enclosure complying with IP32 and a smooth surface finish making it easier to wipe down in a clinical setting.

Models & Ratings

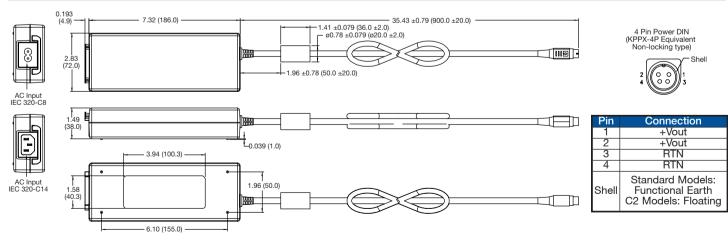
Output Power	Output Voltage	Output Current	Total Regulation	Model Number ^(1,2,3)
	12.0 V	12.5 A		ALM150PS12
	15.0 V	10.0 A		ALM150PS15
150 W	19.0 V	7.9 A	±5%	ALM150PS19
	24.0 V	6.2 A		ALM150PS24
	48.0 V	3.1 A		ALM150PS48

Notes

1. For class II versions, add suffix 'C2-8' to the end of the part number e.g. ALM150PS24C2-8.

 For optional input connector retention clip add suffix '-A' to the model number, e.g. ALM150PS24-A (not available for C2 versions)

Mechanical Details



Notes

- 1. All dimensions shown in inches (mm). Tolerance is 0.02 (0.5) maximum, except output cable length.
- 2. Weight: 1.4 lbs (635 g) approx.
- For European mains lead order part EU-MAINS-IEC for C14 versions, or EU-MAINS-8 for C8 versions.
- 4. For UK mains lead order part UK-MAINS-IEC for C14 versions, or UK-MAINS-8 for C8 versions.
- 5. For US mains lead order part US-MAINS-IEC for C14 versions, or US-MAINS-8 for C8 versions.

6. Output connector: 4 pin power din with pin 1 & 2 - positive and pin 3 & 4 - return, equivalent to KPPX-4P (non-locking).

AC-DC Power Supplies



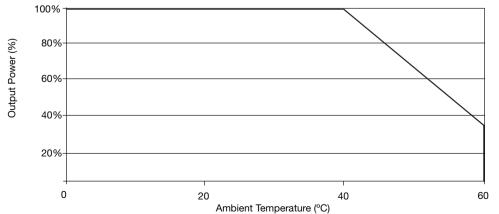
Input					
Characteristic	Minimum	Typical	Maximum	Units	Notes & Conditions
Input Voltage	80		264	VAC	19, 24 & 48V models: Derate linearly from 100% load at 90 VAC to 80% load at 80 VAC, 300 VAC/5s maximum. 12 & 15 V models: Derate linearly from 100% load at 100 VAC to 80% load at 80 VAC, 300 VAC/5s maximum.
Input Frequency	47		63	Hz	
Input Current		1.8/0.9		А	Measured at 115/230 VAC
Inrush Current			160	А	230 VAC, cold start at 25 °C
Power Factor		>0.9			EN61000-3-2 Class A
Earth Leakage Current			250	μA	264 VAC, 60 Hz
No Load Input Power			0.15	W	
Input Protection	T3.15A/250 VAC	internal fuse in b	oth line & neutral		·

Output					
Characteristic	Minimum	Typical	Maximum	Units	Notes & Conditions
Output Voltage	12		48	VDC	See Models and Ratings table
Initial Set Accuracy			±2	%	At 50% load
Minimum Load					No minimum load required
Start Up Delay		1	2	S	
Start Up Rise Time			50	ms	
Hold Up Time	20	30		ms	Full load and 115/230 VAC
Line Regulation			±0.5	%	
Total Regulation			±5	%	
Transient Response			4	%	Maximum deviation, recovering to less than 1% within
				,,,	500 µs for 50-75-50% load change
Ripple and Noise			1.5	% pk-pk	20 MHz bandwidth, measured with 20 MHz Bandwidth and
••					10 µF electrolytic in parallel with 0.1 µF ceramic capacitor.
Overshoot		5	10	%	At turn on / turn off
Overload Protection	115		175	%	
Overvoltage Protection			150	%	Recycle mains to reset
Short Circuit Protection	Trip and restart (hiccup), auto resetting				
Thermal Protection	Measured intern	ally, auto resetting			
Temperature Coefficient		0.02		%/°C	
Patient Leakage Current			95	μA	264 VAC, 60 Hz

Environmental

Characteristic	Minimum	Typical	Maximum	Units	Notes & Conditions		
Operating Temperature	0		+60	°C	Derate from 100% load at 40 °C to 30% load at 60 °C		
Cooling	Natural convecti	Natural convection					
Operating Humidity	5		95	%RH	Non-condensing		
Storage Temperature	-25		+80	°C			
Operating Altitude			5000	m			
Shock	IEC68-2-27, 30 g, 11 ms half sine, 3 times in each of 6 axes						
Vibration	IEC68-2-6, 10-500 Hz, 2 g 10 mins/sweep, 60 mins for each of 3 axes						

Derating Curve



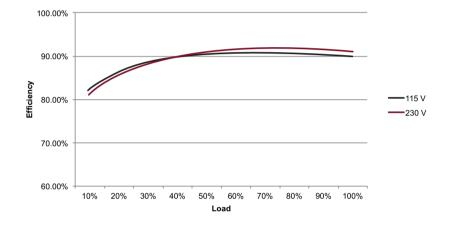
AC-DC Power Supplies



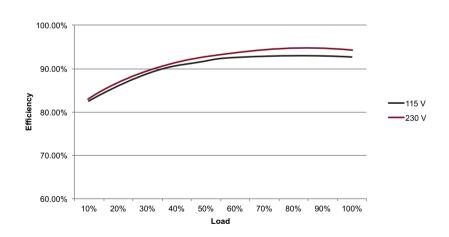
General					
Characteristic	Minimum	Typical	Maximum	Units	Notes & Conditions
Efficiency		93		%	See curves.
Isolation: Input to Output			4000	VAC	2 x MOPP
Input to Ground			1500	VAC	1 x MOPP (Class I versions only)
Output to Ground			500	VAC	Class I versions only
Switching Frequency	45		140	kHz	PFC
Switching Trequency	85		190		Main Converter
Power Density		4.83		W/in³	
Mean Time Between Failure		>300		kHrs	MIL-HDBK-217F at 25 °C GB
Weight		1.4 (635)		lb (g)	

Efficiency Curves

ALM150PS12



ALM150PS24



EMC: Emissions

Phenomenon	Standard	Test Level	Notes & Conditions
Emissions	EN55032	Level B	Conducted & Radiated
Harmonic Current	EN61000-3-2	Class A	
Voltage Flicker	EN61000-3-3		

AC-DC Power Supplies



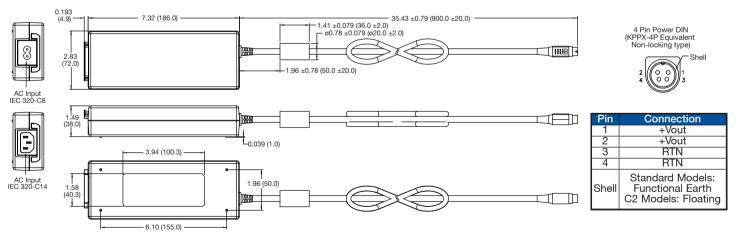
EMC: Immunity

Phenomenon	Standard	Test Level	Criteria	Notes & Conditions
ESD	EN61000-4-2	3	A	±15 kV air/±8 kV contact
Radiated	EN61000-4-3	10 V/m	A	80-2700 MHz. IEC60601-1-2 Ed.4 at other frequencies
EFT/Burst	EN61000-4-4	3	A	
Surge	EN61000-4-5	Installation Class 3	A	
Conducted	EN61000-4-6	10 V	A	
Magnetic Fields	EN61000-4-8	4	A	
		Dip: 30% 500 ms	A	
		Dip: 60% 200 ms	A/B	High Line/Low Line
	ENG1000 4 11	Dip: 20% 5000 ms	A	
	EN61000-4-11	Int: 100% 10 ms	A	
		Int: 100% 20 ms	A	
Dips and Interruptions		Int: 100% 5000 ms	В	
		Dip: 30% 25 AC Cycles	A	
		Dip: 60% 5 AC Cycles	A	230 VAC 100% load, 100 VAC 25% load
	EN60601-1-2	Int: 100% 0.5 AC Cycles	A	
		Int: 100% 1.0 AC Cycles	A	
		Int: 100% 250 AC Cycles	В	

Safety Approvals

Safety Agency	Safety Standard	Notes & Conditions
UL	UL62368-1	
TUV	EN62368-1	Information Technology
СВ	IEC60950-1 & IEC62368-1	Information lectificity
CE	LVD	
UL	ANSI/AAMI ES 60601-1/ANSI/AAMI HA60601-1-11	
CSA	CSA C22.2 No. 60601/CAN/CSA-C22.2 No.60601-1-11	Medical
TUV	EN60601-1/EN60601-1-11	(60601-1-11 is for class II versions only)
СВ	IEC60601-1/IEC60601-1-11	
Others	CCC, PSE, KC & RCM	May require additional importer information

Mechanical Details



Notes

- 1. All dimensions shown in inches (mm). Tolerance is 0.02 (0.5) maximum, except output cable length.
- 2. Weight: 1.4 lbs (635 g) approx.
- For European mains lead order part EU-MAINS-IEC for C14 versions, or EU-MAINS-8 for C8 versions.
- 4. For UK mains lead order part UK-MAINS-IEC for C14 versions, or UK-MAINS-8 for C8 versions.
- 5. For US mains lead order part US-MAINS-IEC for C14 versions, or US-MAINS-8 for C8 versions.
- 6. Output connector: 4 pin power din with pin 1 & 2 positive and pin 3 & 4 return, equivalent to KPPX-4P (non-locking).