General Specifications

Electrical Capacity (Resistive Load)

Power Level (silver): 6A @ 125V AC & 3A @ 250V AC

Other Ratings

Contact Resistance:	10 milliohms maximum
Insulation Resistance:	1,000 megohms minimum @ 500V DC
Dielectric Strength:	1,000V AC minimum between contacts for 1 minute minimum;
	1,500V AC minimum between contacts and case for 1 minute minimum
Mechanical Life:	100,000 operations minimum
Electrical Life:	25,000 operations minimum; 50,000 operations minimum for 3A @ 125V AC
Angle of Throw:	25°

Materials & Finishes

Gold Actuator

Black Actuator

Toggle:	Brass with gold plating	Toggle:	Brass with black chrome plating
Bushing:	Brass with gold plating	Bushing:	Brass with black chrome plating
Frame:	Stainless steel	Frame:	Stainless steel
Support Bracket:	Brass with tin plating	Support Bracket:	Brass with tin plating
	Diallyl phthalate resin (UL94V–0)		Diallyl phthalate resin (UL94V–0)
Movable Contactor:	Phosphor bronze with silver plating	Movable Contactor:	Phosphor bronze with silver plating
Movable Contacts:	Silver alloy	Movable Contacts:	Silver alloy
Stationary Contacts:	Silver with silver plating	Stationary Contacts:	Silver with silver plating
Terminals:	Copper or brass with silver plating	Terminals:	Copper or brass with silver plating

Environmental Data

Humidity: Vibration:	-30°C through +85°C (-22°F through +185°F) 90 ~ 95% humidity for 96 hours @ 40°C (104°F) 10 ~ 55Hz with peak-to-peak amplitude of 1.5mm traversing the frequency range & returning in 1 minute; 3 right angled directions for 2 hours 50G (490m/s ²) acceleration (tested in 6 right angled directions, with 5 shocks in each direction)
Installation	
Mounting Torque:	3.0Nm (26.55 lb•in) double nut
Processing	-
Soldering:	Manual Soldering: 350°C for 3 seconds, 1 cycle
Cleaning:	Note: Lever must be in center position while soldering. These devices are not process sealed. Hand clean locally using alcohol based solution.
Standards & Certifications	
Flammability Standards:	UL94V-0 for case

 $_{\text{Toggles}}^{\text{Toggles}}$

Keylocks Programmable Illuminated PB Pushbuttons Rockers

Rotaries

Slides

Tactiles

÷

Touch

Supplement Accessories Indicators

Series M

T oggles	Distinctive Characteristics	
Rockers	Rich, lustrous gold tone over a large actuator and bushing, or the understated black matte large actuator and bushing (.453"/11.5mm toggle with .472"/12.0mm threaded bushing). Both sleek designs deliver the same functionality and reliability.	
Pushbuttons	Actuation administers distinctive tactile feedback.	
	Antirotation design, standard on noncylindrical levers, mates toggle and bushing; bottom of toggle has two flatted sides which fit into a complementary opening inside bushing.	
Programmable Illuminated PB	Antijamming design protects contacts from damage due to excessive downward force on actuator.	
	High torque bushing construction prevents rotation or separation from frame during installation.	
Keylocks	Molded diallyl phthalate case meets flammability standards for UL94V-0.	Actual Size
Rotaries	Increased insulation resistance and dielectric strength due to prominent external insulating barriers.	
	Interlocked actuator block, lever, and interior guide prevent switch failure due to biased lever movement.	
Slides	Clinching of frame to case well above base and terminals provides 1,500V dielectric strength.	
Tactiles	Epoxy sealed terminals prevent entry of solder flux and other contaminants.	

SWITCH PART NUMBER & DESCRIPTION

Part Number	Toggle & Bushing	Switch Description
M2024BB1UW01 (Gold)	.453" (11.5mm) Large Bat Toggle .472" (12.0mm) Large Threaded Bushing with Keyway Gold Plated Toggle & Bushing Gold Plated Hex Face Nut & Locking Ring	Silver Contacts; Single Pole 3 Throw (3-On Solder Lug Terminals
M2024BB1AW01 (Black)	.453" (11.5mm) Large Bat Toggle .472" (12.0mm) Large Threaded Bushing with Keyway Black Chrome Plated Toggle & Bushing Black Chrome Plated Hex Face Nut	Silver Contacts; Single Pole 3 Throw (3-On Solder Lug Terminals



Gold or Black Plated Miniature Toggles

Toggles **POLE & CIRCUIT** For 3 Throw (3-On) Rockers **Toggle Position Connected Terminals & Schematics** Model Pole Up Center Up Down Center Down Programmable Illuminated PB Pushbuttons External Connection External External Connection Keyway-Connection 2 (in) 2 (in) 2 (in) SP M2024 • 1 (out) 3 4 (out) 6 (out) • 1 (out) 3 4 (out) 6 (out) 3 4 (out) 6 (out) 1 (out) ON ON ON 2-3 5-6 2-3 5-4 2-1 5-4 r+ (out) External connection External 6 L Conn The SP3T model utilizes a double pole base. must be made during Common (in) field installation. L= (out) (out) 🕇 Keylocks STANDARD HARDWARE FOR GOLD TOGGLE **Hex Face Nut** Locking Ring AT508 Lockwasher AT527M Hex Nut Rotaries Steel with Steel with Brass with Brass with Gold Plating Gold Plating Zinc/Chromate Nickel Plating (12.1) Dia .476 (12.1) .476 M12 P1 - M12 P1 Slides

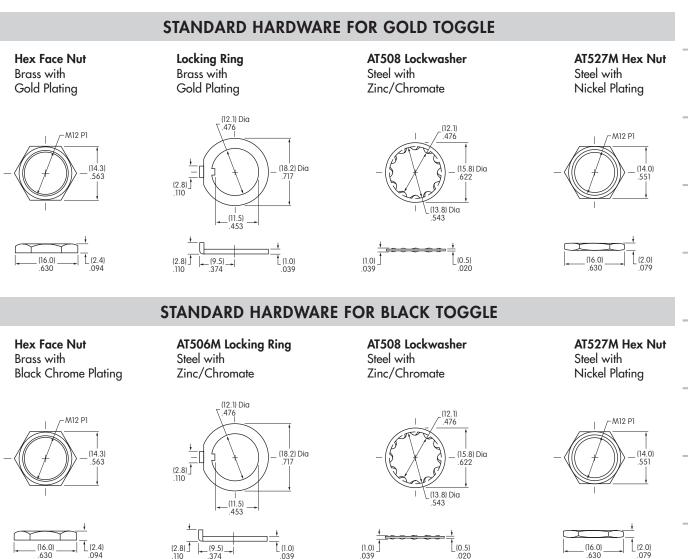
Tilt

Factiles

Series M

Touch

essories Indicators





3

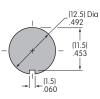
Series M

Rockers

Programmable Illuminated PB Pushbuttons

For Bushing with Keyway

Maximum Panel Thickness with Standard Hardware: .216" (5.5mm)



PANEL CUTOUTS

For Bushing with Locking Ring

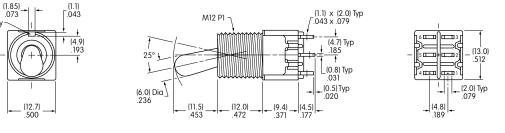
Maximum Panel Thickness with Standard Hardware: .216" (5.5mm)



TYPICAL SWITCH DIMENSIONS FOR GOLD OR BLACK TOGGLE

Solder Lug

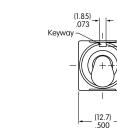




M2024BB1UW01

91

Solder Lug



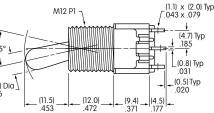
(1.1) .043

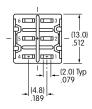
(4.9)

Keyway

M12 P1 25° (6.0) Dia .236

Black Toggle





OPTIONAL SPLASHPROOF BOOT FOR GOLD OR BLACK TOGGLE

AT402S .567" (14.4mm) **Boot for B Toggle** Silicon Rubber

nn u

M2024BB1AW01



(8.0) Dia +|.315 |+ (12.4) Dia .488 (10.4) |+ (18.0) Dia |+ ,709 (14.4) .567 -(18.9) (0.5) (3.0) ~ (3.5) .118 ~ .138 .062

Various optional nuts and ON-OFF plates are available; dimensions are shown in the Accessories & Hardware section.

