SIEMENS

Data sheet 3RT2017-2AV01

> power contactor, AC-3 12 A, 5.5 kW / 400 V 1 NO, 400 V AC, 50 / 60 Hz 3-pole, Size S00 Spring-type terminal



Product brand name	SIRIUS
Product designation	Power contactor
Product type designation	3RT2

General technical data	
Size of contactor	S00
Product extension	
 function module for communication 	No
Auxiliary switch	Yes
Power loss [W] for rated value of the current	
 at AC in hot operating state 	3.6 W
 at AC in hot operating state per pole 	1.2 W
Power loss [W] for rated value of the current without	5.7 W
load current share typical	
Surge voltage resistance	
 of main circuit rated value 	6 kV
 of auxiliary circuit rated value 	6 kV
maximum permissible voltage for safe isolation	
 between coil and main contacts acc. to EN 	400 V
60947-1	

Protection class IP	
• on the front	IP20
of the terminal	IP20
Shock resistance at rectangular impulse	
• at AC	7,3g / 5 ms, 4,7g / 10 ms
Shock resistance with sine pulse	
• at AC	11,4g / 5 ms, 7,3g / 10 ms
Mechanical service life (switching cycles)	
 of contactor typical 	30 000 000
 of the contactor with added electronics- 	5 000 000
compatible auxiliary switch block typical	
 of the contactor with added auxiliary switch block typical 	10 000 000
Reference code acc. to DIN 40719 extended	К
according to IEC 204-2 acc. to IEC 750	
Reference code acc. to DIN EN 81346-2	Q
Ambient conditions	
Installation altitude at height above sea level	
• maximum	2 000 m
Ambient temperature	
during operation	-25 +60 °C
during storage	-55 +80 °C
Main circuit	
Number of poles for main current circuit	3
Number of NO contacts for main contacts	3
Operating voltage	
at AC-3 rated value maximum	690 V
Operating current	
• at AC-1 at 400 V	
— at ambient temperature 40 °C rated value	22 A
• at AC-1	
— up to 690 V at ambient temperature 40 °C rated value	22 A
— up to 690 V at ambient temperature 60 °C rated value	20 A
● at AC-2 at 400 V rated value	12 A
● at AC-3	
— at 400 V rated value	12 A
— at 500 V rated value	9.2 A
— at 690 V rated value	6.7 A
• at AC-4 at 400 V rated value	8.5 A
at AC-5a up to 690 V rated value	19.4 A
at his ou up to ood virated value	

• at AC-5b up to 400 V rated value	
at he ob up to too vilated value	9.9 A
• at AC-6a	
 up to 230 V for current peak value n=20 rated value 	7.2 A
 up to 400 V for current peak value n=20 rated value 	7.2 A
 up to 500 V for current peak value n=20 rated value 	7.2 A
 up to 690 V for current peak value n=20 rated value 	6.7 A
● at AC-6a	
 up to 230 V for current peak value n=30 rated value 	4.8 A
 up to 400 V for current peak value n=30 rated value 	4.8 A
 up to 500 V for current peak value n=30 rated value 	4.8 A
 up to 690 V for current peak value n=30 rated value 	4.8 A
Minimum cross-section in main circuit	
• at maximum AC-1 rated value	4 mm²
Operating current for approx. 200000 operating	
cycles at AC-4	
	4.1 A
cycles at AC-4	4.1 A 3.3 A
cycles at AC-4 ● at 400 V rated value	
cycles at AC-4at 400 V rated valueat 690 V rated value	
 cycles at AC-4 at 400 V rated value at 690 V rated value Operating current	
 cycles at AC-4 at 400 V rated value at 690 V rated value Operating current at 1 current path at DC-1 	3.3 A
 cycles at AC-4 at 400 V rated value at 690 V rated value Operating current at 1 current path at DC-1 at 24 V rated value 	3.3 A 20 A
 cycles at AC-4 at 400 V rated value at 690 V rated value Operating current at 1 current path at DC-1 at 24 V rated value at 110 V rated value 	3.3 A 20 A 2.1 A
 cycles at AC-4 at 400 V rated value at 690 V rated value Operating current at 1 current path at DC-1 at 24 V rated value at 110 V rated value at 220 V rated value 	3.3 A 20 A 2.1 A 0.8 A
 cycles at AC-4 at 400 V rated value at 690 V rated value Operating current at 1 current path at DC-1 at 24 V rated value at 110 V rated value at 220 V rated value at 440 V rated value 	3.3 A 20 A 2.1 A 0.8 A 0.6 A
 cycles at AC-4 at 400 V rated value at 690 V rated value Operating current at 1 current path at DC-1 at 24 V rated value at 110 V rated value at 220 V rated value at 440 V rated value at 600 V rated value 	3.3 A 20 A 2.1 A 0.8 A 0.6 A
 e at 400 V rated value at 690 V rated value Operating current at 1 current path at DC-1 at 24 V rated value at 110 V rated value at 220 V rated value at 440 V rated value at 600 V rated value with 2 current paths in series at DC-1 	3.3 A 20 A 2.1 A 0.8 A 0.6 A 0.6 A
 e at 400 V rated value at 690 V rated value Operating current at 1 current path at DC-1 at 24 V rated value at 110 V rated value at 220 V rated value at 440 V rated value at 600 V rated value at 600 V rated value at 24 V rated value at 24 V rated value with 2 current paths in series at DC-1 at 24 V rated value 	3.3 A 20 A 2.1 A 0.8 A 0.6 A 0.6 A
 e at 400 V rated value at 690 V rated value Operating current at 1 current path at DC-1 at 24 V rated value at 110 V rated value at 220 V rated value at 440 V rated value at 600 V rated value with 2 current paths in series at DC-1 at 24 V rated value at 110 V rated value 	3.3 A 20 A 2.1 A 0.8 A 0.6 A 0.6 A 20 A 12 A
 e at 400 V rated value at 690 V rated value Operating current at 1 current path at DC-1 at 24 V rated value at 110 V rated value at 220 V rated value at 440 V rated value at 600 V rated value with 2 current paths in series at DC-1 at 24 V rated value at 250 V rated value at 220 V rated value at 220 V rated value 	3.3 A 20 A 2.1 A 0.8 A 0.6 A 0.6 A 20 A 12 A 1.6 A
e at 400 V rated value at 690 V rated value Operating current at 1 current path at DC-1 — at 24 V rated value — at 110 V rated value — at 220 V rated value — at 440 V rated value — at 600 V rated value with 2 current paths in series at DC-1 — at 24 V rated value — at 110 V rated value — at 24 V rated value — at 24 V rated value — at 24 V rated value — at 110 V rated value — at 440 V rated value — at 440 V rated value — at 440 V rated value	3.3 A 20 A 2.1 A 0.8 A 0.6 A 0.6 A 12 A 1.6 A 0.8 A
e at 400 V rated value at 690 V rated value Operating current at 1 current path at DC-1 — at 24 V rated value — at 110 V rated value — at 220 V rated value — at 440 V rated value — at 600 V rated value with 2 current paths in series at DC-1 — at 24 V rated value — at 110 V rated value — at 110 V rated value — at 440 V rated value — at 220 V rated value — at 440 V rated value — at 440 V rated value — at 600 V rated value — at 600 V rated value — at 600 V rated value	3.3 A 20 A 2.1 A 0.8 A 0.6 A 0.6 A 12 A 1.6 A 0.8 A
e at 400 V rated value at 690 V rated value Operating current at 1 current path at DC-1 — at 24 V rated value — at 110 V rated value — at 220 V rated value — at 440 V rated value — at 600 V rated value with 2 current paths in series at DC-1 — at 24 V rated value — at 110 V rated value — at 24 V rated value — at 24 V rated value — at 24 V rated value — at 110 V rated value — at 440 V rated value — at 600 V rated value with 3 current paths in series at DC-1	3.3 A 20 A 2.1 A 0.8 A 0.6 A 0.6 A 20 A 12 A 1.6 A 0.8 A 0.7 A
e at 400 V rated value at 690 V rated value Operating current at 1 current path at DC-1 — at 24 V rated value — at 110 V rated value — at 220 V rated value — at 440 V rated value — at 600 V rated value with 2 current paths in series at DC-1 — at 24 V rated value — at 110 V rated value — at 110 V rated value — at 220 V rated value — at 24 V rated value — at 600 V rated value — at 600 V rated value — at 440 V rated value — at 600 V rated value with 3 current paths in series at DC-1 — at 24 V rated value	20 A 2.1 A 0.8 A 0.6 A 0.6 A 20 A 12 A 1.6 A 0.8 A 0.7 A

• at 1 current path at DC-3 at DC-5 - at 24 V rated value - at 110 V rated value • with 2 current paths in series at DC-3 at DC-5 - at 24 V rated value - at 110 V rated value - at 110 V rated value - at 110 V rated value - at 20 A - at 110 V rated value - at 20 A - at 110 V rated value - at 20 A - at 110 V rated value - at 20 A - at 110 V rated value - at 20 A - at 24 V rated value - at 20 V rated value - at 440 V rated value - at 400 V rated value - at 230 V rated value - at 230 V rated value - at 230 V rated value - at 400 V rated value - at 400 V rated value - at 690 V rated value - at 500 V rated value - at 400 V rated value - at 400 V rated value - at 500 V rated value - at 690 V rated value -	— at 600 V rated value	1 A
at 24 V rated value	Operating current	
 — at 110 V rated value • with 2 current paths in series at DC-3 at DC-5 — at 24 V rated value — at 110 V rated value — at 110 V rated value • with 3 current paths in series at DC-3 at DC-5 — at 24 V rated value — at 110 V rated value — at 110 V rated value — at 220 V rated value — at 440 V rated value — at 440 V rated value — at 600 V rated value — at 230 V rated value — at 400 V rated value — at 400 V rated value — at 690 V rated value — at 690 V rated value — at 690 V rated value — at 230 V rated value — at 400 V rated value — at 400 V rated value — at 230 V rated value — at 55 kW — at 400 V rated value — at 500 V rated value — 55 kW — at 500 V rated value — 55 kW — at 690 V rated value — 55 kW — at 690 V rated value — 55 kW — at 690 V rated value — 25 kW — at 690 V rated value — 55 kW — at 690 V rated value — 26 kW — at 690 V rated value — 27 kW — 28 kW — 28 kW — 38 kW — 38	 at 1 current path at DC-3 at DC-5 	
with 2 current paths in series at DC-3 at DC-5 — at 24 V rated value — at 110 V rated value — at 1110 V rated value • with 3 current paths in series at DC-3 at DC-5 — at 24 V rated value 20 A — at 1110 V rated value 20 A — at 220 V rated value 20 A — at 220 V rated value — at 400 V rated value — at 600 V rated value — at 230 V rated value — at 400 V rated value — at 400 V rated value — at 690 V rated value — at 500 V rated value — at 500 V rated value — at 690 V rated val	— at 24 V rated value	20 A
- at 24 V rated value - at 110 V rated value 0.35 A ■ with 3 current paths in series at DC-3 at DC-5 - at 24 V rated value 20 A - at 110 V rated value 20 A - at 110 V rated value 20 A - at 1220 V rated value 1.5 A - at 440 V rated value 20 A - at 440 V rated value 20 A - at 420 V rated value 20 A - at 220 V rated value 20 A - at 420 V rated value 20 A - at 420 V rated value 20 A - at 230 V rated value 20 A - at 420 V rated value 21 MW - at 400 V rated value 22 MW - at 400 V rated value 22 kW - at 400 V rated value 22 kW - at AC-3 - at 230 V rated value 25 kW - at AC-3 - at 230 V rated value 25 kW - at 400 V rated value 26 kW - at 400 V rated value 27 kW - at 400 V rated value 28 kW - at 400 V rated value 29 kW - at 690 V rated value 20 kW - at 400 V rated value 2	— at 110 V rated value	0.1 A
— at 110 V rated value • with 3 current paths in series at DC-3 at DC-5 — at 24 V rated value — at 110 V rated value — at 110 V rated value — at 220 V rated value — at 220 V rated value — at 440 V rated value — at 600 V rated value — at 600 V rated value — at 600 V rated value — at 230 V rated value — at 230 V rated value — at 230 V rated value — at 400 °C rated value — at 400 °C rated value — at 400 °C rated value — at 400 V rated value — at 690 V rated value — at 690 V rated value — at 690 V rated value — at 600 °C rated value — at 600 °C rated value — at 600 °C rated value — at 600 V rated value • at AC-2 — at 230 V rated value • at AC-3 — at 230 V rated value — at 600 V rated value • at 400 V rated value • at 400 V rated value • at 400 V rated value • at 600 V	 with 2 current paths in series at DC-3 at DC-5 	
with 3 current paths in series at DC-3 at DC-5	— at 24 V rated value	20 A
- at 24 V rated value 20 A - at 110 V rated value 20 A - at 220 V rated value 1.5 A - at 440 V rated value 0.2 A - at 440 V rated value 0.2 A - at 600 V rated value 0.2 A Operating power • at AC-1 - at 230 V rated value 7.5 kW - at 230 V rated value 13 kW - at 400 V rated value 13 kW - at 400 V rated value 13 kW - at 690 V rated value 22 kW - at 690 V rated value 22 kW • at AC-2 at 400 V rated value 5.5 kW • at AC-3 at 400 V rated value 5.5 kW • at AC-3 at 400 V rated value 5.5 kW Operating power for approx. 200000 operating cycles at AC-4 • at 400 V rated value 25 kW Operating apparent output at AC-8a • up to 230 V for current peak value n=20 rated value • up to 500 V for current peak value n=20 rated value • up to 500 V for current peak value n=20 rated value • up to 500 V for current peak value n=20 rated value • up to 500 V for current peak value n=20 rated value • up to 500 V for current peak value n=20 rated value • up to 500 V for current peak value n=20 rated value • up to 690 V for current peak value n=20 rated value • up to 690 V for current peak value n=20 rated value • up to 690 V for current peak value n=20 rated value • up to 690 V for current peak value n=20 rated value • up to 690 V for current peak value n=20 rated value	— at 110 V rated value	0.35 A
- at 110 V rated value	 with 3 current paths in series at DC-3 at DC-5 	
- at 220 V rated value	— at 24 V rated value	20 A
- at 440 V rated value	— at 110 V rated value	20 A
Operating power	— at 220 V rated value	1.5 A
Operating power • at AC-1	— at 440 V rated value	0.2 A
• at AC-1 — at 230 V rated value — at 230 V at 60 °C rated value — at 400 V rated value — at 400 V rated value — at 690 V rated value — at 400 V rated value — at 690 V rated value — at 690 V rated value — at 400 V rated value • at AC-2 at 400 V rated value — at 230 V rated value — at 400 V rated value — at 500 V rated value — at 690 V rated value — 2 kW • at 400 V rated value • at 690 V rated value • at 690 V rated value • up to 500 V for current peak value n=20 rated value • up to 500 V for current peak value n=20 rated value • up to 500 V for current peak value n=20 rated value • up to 500 V for current peak value n=20 rated value • up to 690 V for current peak value n=20 rated value • up to 690 V for current peak value n=20 rated value • up to 690 V for current peak value n=20 rated value • up to 690 V for current peak value n=20 rated value • up to 690 V for current peak value n=20 rated value • up to 690 V for current peak value n=20 rated value	— at 600 V rated value	0.2 A
- at 230 V rated value 7.5 kW - at 230 V at 60 °C rated value 7.5 kW - at 400 V rated value 13 kW - at 400 V at 60 °C rated value 22 kW - at 690 V at 60 °C rated value 22 kW - at 690 V at 60 °C rated value 5.5 kW • at AC-2 at 400 V rated value 3 kW - at 40-3 3 kW - at 400 V rated value 5.5 kW - at 400 V rated value 5.5 kW - at 500 V rated value 5.5 kW - at 690 V rated value 5.5 kW Operating power for approx. 200000 operating cycles at AC-4 • at 400 V rated value 2 kW • at 690 V rated value 2.5 kW Operating apparent output at AC-6a • up to 230 V for current peak value n=20 rated value • up to 500 V for current peak value n=20 rated value • up to 500 V for current peak value n=20 rated value • up to 500 V for current peak value n=20 rated value • up to 500 V for current peak value n=20 rated value	Operating power	
- at 230 V at 60 °C rated value 7.5 kW - at 400 V rated value 13 kW - at 400 V at 60 °C rated value 22 kW - at 690 V rated value 22 kW • at AC-2 at 400 V rated value 5.5 kW • at AC-3 - at 230 V rated value 3 kW - at 400 V rated value 5.5 kW - at 400 V rated value 5.5 kW - at 500 V rated value 5.5 kW - at 690 V rated value 5.5 kW Operating power for approx. 200000 operating cycles at AC-4 • at 400 V rated value 2 kW • at 690 V rated value 2.5 kW Operating apparent output at AC-6a • up to 230 V for current peak value n=20 rated value • up to 400 V for current peak value n=20 rated value • up to 500 V for current peak value n=20 rated value • up to 500 V for current peak value n=20 rated value • up to 690 V for current peak value n=20 rated value	• at AC-1	
- at 400 V rated value	— at 230 V rated value	7.5 kW
- at 400 V at 60 °C rated value	— at 230 V at 60 °C rated value	7.5 kW
- at 690 V rated value 22 kW - at 690 V at 60 °C rated value 5.5 kW • at AC-2 at 400 V rated value 5.5 kW • at AC-3 - at 230 V rated value 3 kW - at 400 V rated value 5.5 kW - at 500 V rated value 5.5 kW - at 690 V rated value 5.5 kW Operating power for approx. 200000 operating cycles at AC-4 • at 400 V rated value 2 kW • at 690 V rated value 2.5 kW Operating apparent output at AC-6a • up to 230 V for current peak value n=20 rated value • up to 500 V for current peak value n=20 rated value • up to 500 V for current peak value n=20 rated value • up to 690 V for current peak value n=20 rated value • up to 690 V for current peak value n=20 rated value	— at 400 V rated value	13 kW
- at 690 V at 60 °C rated value • at AC-2 at 400 V rated value • at AC-3 - at 230 V rated value - at 400 V rated value - at 500 V rated value - at 500 V rated value - at 690 V rated value • at 400 V rated value 2 kW • at 400 V rated value 2 kW • at 690 V rated value 2 kW • at 690 V rated value 2 by - at 690 V rated value -	— at 400 V at 60 °C rated value	13 kW
at AC-2 at 400 V rated value at AC-3 — at 230 V rated value — at 400 V rated value — at 500 V rated value — at 690 V rated value — at 690 V rated value 5.5 kW Operating power for approx. 200000 operating cycles at AC-4 at 400 V rated value 2 kW at 690 V rated value 2 kW Operating apparent output at AC-6a up to 230 V for current peak value n=20 rated value up to 400 V for current peak value n=20 rated value up to 500 V for current peak value n=20 rated value up to 500 V for current peak value n=20 rated value up to 500 V for current peak value n=20 rated value up to 690 V for current peak value n=20 rated value up to 690 V for current peak value n=20 rated value up to 690 V for current peak value n=20 rated value up to 690 V for current peak value n=20 rated value up to 690 V for current peak value n=20 rated value up to 690 V for current peak value n=20 rated value up to 690 V for current peak value n=20 rated value up to 690 V for current peak value n=20 rated value	— at 690 V rated value	22 kW
at AC-3 at 230 V rated value at 400 V rated value at 690 V rated value at 400 V rated value 5.5 kW Operating power for approx. 200000 operating cycles at AC-4 at 400 V rated value 2 kW at 690 V rated value 2 kW at 690 V rated value 2 kW Operating apparent output at AC-6a up to 230 V for current peak value n=20 rated value up to 400 V for current peak value n=20 rated value up to 500 V for current peak value n=20 rated value up to 500 V for current peak value n=20 rated value up to 690 V for current peak value n=20 rated value up to 690 V for current peak value n=20 rated value 8 000 V-A 8 000 V-A	— at 690 V at 60 °C rated value	22 kW
- at 230 V rated value - at 400 V rated value 5.5 kW - at 500 V rated value 5.5 kW - at 690 V rated value Operating power for approx. 200000 operating cycles at AC-4 • at 400 V rated value • at 690 V rated value 2 kW • at 690 V rated value 2.5 kW Operating apparent output at AC-6a • up to 230 V for current peak value n=20 rated value • up to 400 V for current peak value n=20 rated value • up to 500 V for current peak value n=20 rated value • up to 690 V for current peak value n=20 rated value • up to 690 V for current peak value n=20 rated value • up to 690 V for current peak value n=20 rated value	• at AC-2 at 400 V rated value	5.5 kW
- at 400 V rated value 5.5 kW - at 500 V rated value 5.5 kW Operating power for approx. 200000 operating cycles at AC-4 • at 400 V rated value 2 kW • at 690 V rated value 2.5 kW Operating apparent output at AC-6a • up to 230 V for current peak value n=20 rated value • up to 400 V for current peak value n=20 rated value • up to 500 V for current peak value n=20 rated value • up to 690 V for current peak value n=20 rated value • up to 690 V for current peak value n=20 rated value • up to 690 V for current peak value n=20 rated value • up to 690 V for current peak value n=20 rated value • up to 690 V for current peak value n=20 rated value • up to 690 V for current peak value n=20 rated 8 000 V·A	• at AC-3	
- at 500 V rated value - at 690 V rated value Operating power for approx. 200000 operating cycles at AC-4 • at 400 V rated value • at 690 V rated value 2 kW • at 690 V rated value 2.5 kW Operating apparent output at AC-6a • up to 230 V for current peak value n=20 rated value • up to 400 V for current peak value n=20 rated value • up to 500 V for current peak value n=20 rated value • up to 690 V for current peak value n=20 rated value • up to 690 V for current peak value n=20 rated value • up to 690 V for current peak value n=20 rated value • up to 690 V for current peak value n=20 rated value • up to 690 V for current peak value n=20 rated value • up to 690 V for current peak value n=20 rated	— at 230 V rated value	3 kW
— at 690 V rated value 5.5 kW Operating power for approx. 200000 operating cycles at AC-4 • at 400 V rated value 2 kW • at 690 V rated value 2.5 kW Operating apparent output at AC-6a • up to 230 V for current peak value n=20 rated value • up to 400 V for current peak value n=20 rated value • up to 500 V for current peak value n=20 rated value • up to 500 V for current peak value n=20 rated value • up to 690 V for current peak value n=20 rated value • up to 690 V for current peak value n=20 rated value • up to 690 V for current peak value n=20 rated value • up to 690 V for current peak value n=20 rated 8 000 V·A	— at 400 V rated value	5.5 kW
Operating power for approx. 200000 operating cycles at AC-4 • at 400 V rated value • at 690 V rated value 2 kW 2.5 kW Operating apparent output at AC-6a • up to 230 V for current peak value n=20 rated value • up to 400 V for current peak value n=20 rated value • up to 500 V for current peak value n=20 rated value • up to 500 V for current peak value n=20 rated value • up to 690 V for current peak value n=20 rated value • up to 690 V for current peak value n=20 rated value • up to 690 V for current peak value n=20 rated value	— at 500 V rated value	5.5 kW
at AC-4 • at 400 V rated value • at 690 V rated value 2 kW 2.5 kW Operating apparent output at AC-6a • up to 230 V for current peak value n=20 rated value • up to 400 V for current peak value n=20 rated value • up to 500 V for current peak value n=20 rated value • up to 500 V for current peak value n=20 rated value • up to 690 V for current peak value n=20 rated value • up to 690 V for current peak value n=20 rated value • up to 690 V for current peak value n=20 rated value • up to 690 V for current peak value n=20 rated value • up to 690 V for current peak value n=20 rated value • up to 690 V for current peak value n=20 rated value	— at 690 V rated value	5.5 kW
 at 690 V rated value 2.5 kW Operating apparent output at AC-6a up to 230 V for current peak value n=20 rated value up to 400 V for current peak value n=20 rated value up to 500 V for current peak value n=20 rated value up to 690 V for current peak value n=20 rated value up to 690 V for current peak value n=20 rated value 		
Operating apparent output at AC-6a • up to 230 V for current peak value n=20 rated value • up to 400 V for current peak value n=20 rated value • up to 500 V for current peak value n=20 rated value • up to 690 V for current peak value n=20 rated value • up to 690 V for current peak value n=20 rated 8 000 V·A	• at 400 V rated value	2 kW
 up to 230 V for current peak value n=20 rated value up to 400 V for current peak value n=20 rated value up to 500 V for current peak value n=20 rated value up to 690 V for current peak value n=20 rated value up to 690 V for current peak value n=20 rated 8 000 V·A 	• at 690 V rated value	2.5 kW
value • up to 400 V for current peak value n=20 rated value • up to 500 V for current peak value n=20 rated value • up to 690 V for current peak value n=20 rated value • up to 690 V for current peak value n=20 rated 8 000 V·A	Operating apparent output at AC-6a	
value • up to 500 V for current peak value n=20 rated value • up to 690 V for current peak value n=20 rated 8 000 V⋅A	·	2 800 V·A
value ■ up to 690 V for current peak value n=20 rated 8 000 V·A	•	4 900 V·A
The second secon		6 200 V·A
YuluC	 up to 690 V for current peak value n=20 rated value 	8 000 V·A

 up to 230 V for current peak value n=30 rated value 	1 900 V·A
 up to 400 V for current peak value n=30 rated value 	3 300 V·A
 up to 500 V for current peak value n=30 rated value 	4 100 V·A
 up to 690 V for current peak value n=30 rated value 	5 700 V·A
Short-time withstand current in cold operating state up to 40 °C	
 limited to 1 s switching at zero current maximum 	200 A; Use minimum cross-section acc. to AC-1 rated value
 limited to 5 s switching at zero current maximum 	123 A; Use minimum cross-section acc. to AC-1 rated value
 limited to 10 s switching at zero current maximum 	96 A; Use minimum cross-section acc. to AC-1 rated value
 limited to 30 s switching at zero current maximum 	74 A; Use minimum cross-section acc. to AC-1 rated value
 limited to 60 s switching at zero current maximum 	61 A; Use minimum cross-section acc. to AC-1 rated value
No-load switching frequency	
• at AC	10 000 1/h
Operating frequency	
• at AC-1 maximum	1 000 1/h
• at AC-2 maximum	750 1/h
• at AC-3 maximum	750 1/h
• at AC-4 maximum	250 1/h
Control circuit/ Control	
Type of voltage of the control supply voltage	AC
Control supply voltage at AC	
• at 50 Hz rated value	400 V
• at 60 Hz rated value	400 V
Operating range factor control supply voltage rated value of magnet coil at AC	
● at 50 Hz	0.8 1.1
● at 60 Hz	0.85 1.1
Apparent pick-up power of magnet coil at AC	
● at 50 Hz	37 V·A
● at 60 Hz	33 V·A
Inductive power factor with closing power of the coil	

• at 50 Hz

• at 60 Hz

Apparent holding power of magnet coil at AC

8.0

0.75

● at 50 Hz	5.7 V·A
● at 60 Hz	4.4 V·A
Inductive power factor with the holding power of the coil	
● at 50 Hz	0.25
● at 60 Hz	0.25
Closing delay	
• at AC	8 33 ms
Opening delay	
• at AC	4 15 ms
Arcing time	10 15 ms
Control version of the switch operating mechanism	Standard A1 - A2

Auxiliary circuit	
Number of NO contacts for auxiliary contacts	
• instantaneous contact	1
Operating current at AC-12 maximum	10 A
Operating current at AC-15	
• at 230 V rated value	10 A
• at 400 V rated value	3 A
● at 500 V rated value	2 A
• at 690 V rated value	1 A
Operating current at DC-12	
• at 24 V rated value	10 A
• at 48 V rated value	6 A
• at 60 V rated value	6 A
• at 110 V rated value	3 A
• at 125 V rated value	2 A
• at 220 V rated value	1 A
• at 600 V rated value	0.15 A
Operating current at DC-13	
• at 24 V rated value	10 A
• at 48 V rated value	2 A
• at 60 V rated value	2 A
• at 110 V rated value	1 A
• at 125 V rated value	0.9 A
• at 220 V rated value	0.3 A
• at 600 V rated value	0.1 A
Contact reliability of auxiliary contacts	1 faulty switching per 100 million (17 V, 1 mA)

UL/CSA ratings	
Full-load current (FLA) for three-phase AC motor	
• at 480 V rated value	11 A

• at 600 V rated value	11 A
Yielded mechanical performance [hp]	
 for single-phase AC motor 	
— at 110/120 V rated value	0.5 hp
— at 230 V rated value	2 hp
 for three-phase AC motor 	
— at 200/208 V rated value	3 hp
— at 220/230 V rated value	3 hp
— at 460/480 V rated value	7.5 hp
— at 575/600 V rated value	10 hp
Contact rating of auxiliary contacts according to UL	A600 / Q600

Short-circuit protection

Design of the fuse link

• for short-circuit protection of the main circuit

— with type of coordination 1 required

— with type of assignment 2 required

• for short-circuit protection of the auxiliary switch required

gG: 50A (690V,100kA), aM: 20A (690V,100kA), BS88: 35A

(415V,80kA)

gG: 20A (690V,100kA), aM: 16A (690V, 100kA), BS88: 20A

(415V, 80kA)

gG: 10 A (500 V, 1 kA)

nstallation/ mounting/ dimensions	
Mounting position	+/-180° rotation possible on vertical mounting surface; can be tilted forward and backward by +/- 22.5° on vertical mounting surface
Mounting type	screw and snap-on mounting onto 35 mm standard mounting rail according to DIN EN 60715
Side-by-side mounting	Yes
Height	70 mm
Width	45 mm
Depth	73 mm
Required spacing	
with side-by-side mounting	
— forwards	10 mm
— upwards	10 mm
— downwards	10 mm
— at the side	0 mm
• for grounded parts	
— forwards	10 mm
— upwards	10 mm
— at the side	6 mm
— downwards	10 mm
• for live parts	

— forwards	10 mm
— upwards	10 mm
— downwards	10 mm
— at the side	6 mm

Connections/ Terminals	
Type of electrical connection	
• for main current circuit	spring-loaded terminals
 for auxiliary and control current circuit 	spring-loaded terminals
 at contactor for auxiliary contacts 	Spring-type terminals
• of magnet coil	Spring-type terminals
Type of connectable conductor cross-sections	
• for main contacts	
— solid	2x (0.5 4 mm²)
— single or multi-stranded	2x (0,5 4 mm²)
 finely stranded with core end processing 	2x (0.5 2.5 mm²)
 finely stranded without core end 	2x (0.5 2.5 mm²)
processing	
 at AWG conductors for main contacts 	2x (20 12)
Connectable conductor cross-section for main	
contacts	
• solid	0.5 4 mm ²
• stranded	0.5 4 mm ²
 finely stranded with core end processing 	0.5 2.5 mm ²
finely stranded without core end processing	0.5 2.5 mm²
Connectable conductor cross-section for auxiliary	
contacts	0.5 4 mm²
• single or multi-stranded	
• finely stranded with core end processing	0.5 2.5 mm ²
finely stranded without core end processing	0.5 2.5 mm²
Type of connectable conductor cross-sections	
for auxiliary contacts	0 (0.5 4 3)
— single or multi-stranded	2x (0,5 4 mm²)
 finely stranded with core end processing 	2x (0.5 2.5 mm²)
— finely stranded without core end	2x (0.5 2.5 mm²)
processing	2v /20 42)
at AWG conductors for auxiliary contacts AWG number or coded connectable conductor cross	2x (20 12)
AWG number as coded connectable conductor cross section	
• for main contacts	20 12
for auxiliary contacts	20 12

ند	ale	ŧιy	rei	สเ	eu	uai	la

B10 value

• with high demand rate acc. to SN 31920	1 000 000
Proportion of dangerous failures	
 with low demand rate acc. to SN 31920 	40 %
 with high demand rate acc. to SN 31920 	73 %
Failure rate [FIT]	
 with low demand rate acc. to SN 31920 	100 FIT
Product function	
 Mirror contact acc. to IEC 60947-4-1 	Yes; with 3RH29
T1 value for proof test interval or service life acc. to	20 y
IEC 61508	
Protection against electrical shock	finger-safe

Certificates/ approvals

General Product Approval

EMC











Functional Safety/Safety of Machinery	Declaration of Conformity	Test Certificates	Marine / Ship- ping
Type Examination Certificate	Miscellaneous EG-Konf.	Type Test Certificates/Test Report Special Test Certificate	ABS

Marine / Shipping













other

Confirmation



Information- and Downloadcenter (Catalogs, Brochures,...)

https://www.siemens.com/ic10

Industry Mall (Online ordering system)
https://mall.industry.siemens.com/mall/en/en/Catalog/product?mlfb=3RT2017-2AV01

Cax online generator

http://support.automation.siemens.com/WW/CAXorder/default.aspx?lang=en&mlfb=3RT2017-2AV01

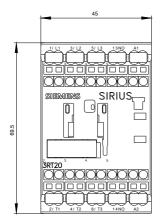
Service&Support (Manuals, Certificates, Characteristics, FAQs,...) https://support.industry.siemens.com/cs/ww/en/ps/3RT2017-2AV01

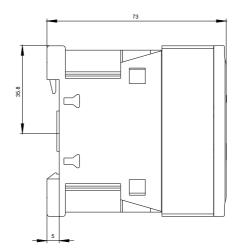
Image database (product images, 2D dimension drawings, 3D models, device circuit diagrams, EPLAN macros, ...) http://www.automation.siemens.com/bilddb/cax_de.aspx?mlfb=3RT2017-2AV01&lang=en

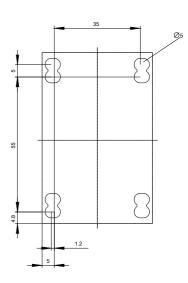
Characteristic: Tripping characteristics, I2t, Let-through current

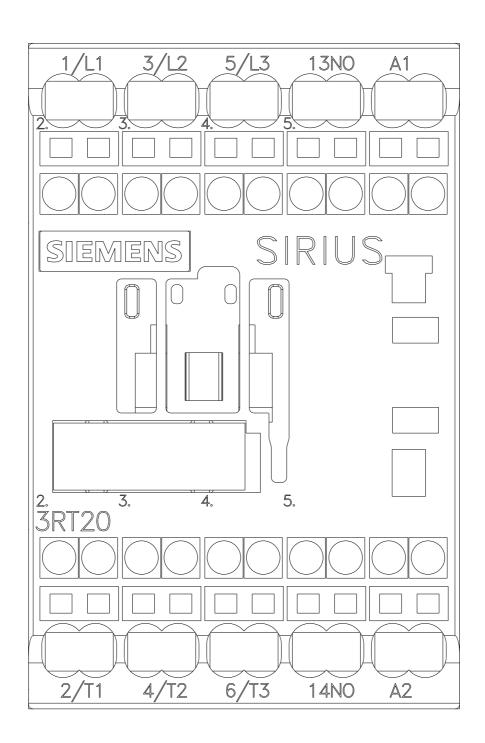
https://support.industry.siemens.com/cs/ww/en/ps/3RT2017-2AV01/char

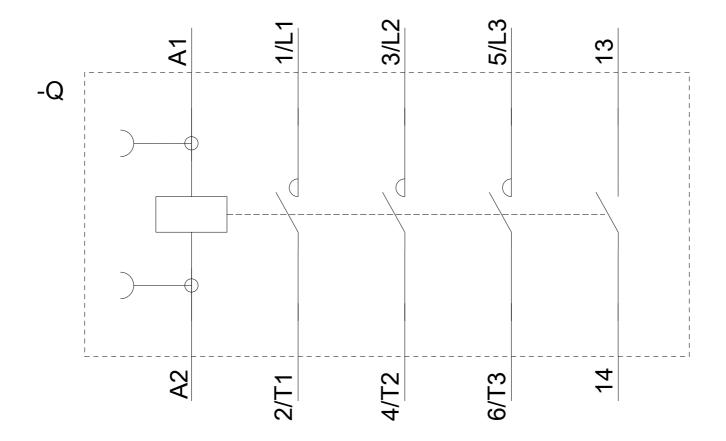
Further characteristics (e.g. electrical endurance, switching frequency)
http://www.automation.siemens.com/bilddb/index.aspx?view=Search&mlfb=3RT2017-2AV01&objecttype=14&gridview=view1











last modified: 03/20/2020