Series C Circuit Breaker Accessory

For F - Frame

Eaton Corporation Electrical Sector 1111 Superior Ave. Cleveland, OH 44114 United States

5090A88H02

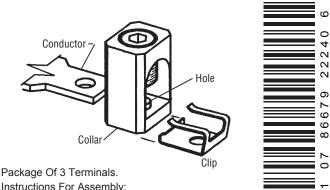
Effective March 2012

Terminal Kit

Cat. Number - 3TA225FD Style No. - 624B100G22 Quantity - 1

Al7Cu Wire Range: 4 - 4/0

Metric Wire Range: 25 - 95 mm² Torque: 120 lb-in (13.6 Nm)



Instructions For Assembly:

- Insert Collar Around Conductor & Center Conductor Hole Over Collar Hole.
- Install Clip with Legs on Top of Conductor & Snap Its End Around Bottom of Collar.
- CAUTION: Assemble As Shown. Collar Must Surround Conductor & Clip Legs Must Be On Top Of Conductor.

Series C Circuit Breaker Accessory

For F - Frame

Eaton Corporation

Electrical Sector

1111 Superior Ave.

Cleveland, OH

44114

United States

5090A88H02

Effective

March 2012

Terminal Kit

Cat. Number - 3TA225FD Style No. - 624B100G22

Quantity - 1

Al7Cu

Wire Range: 4 - 4/0 Metric Wire Range: 25 - 95 mm²

Torque: 120 lb-in (13.6 Nm)

O

 $^{\circ}$

 \sim α

0

9

'n

 ∞

0

0

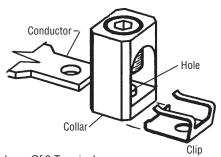
4 α $^{\circ}$

 α

0 ဖ

9 ∞

0



Package Of 3 Terminals.

Instructions For Assembly:

- Insert Collar Around Conductor & Center Conductor Hole Over Collar Hole.
- Install Clip with Legs on Top of Conductor & Snap Its End Around Bottom of Collar.
- CAUTION: Assemble As Shown. Collar Must Surround Conductor & Clip Legs Must Be On Top Of Conductor.

F1T-N

Circuit Breaker Accessory

For F - Frame

Eaton Corporation Electrical Sector 1111 Superior Ave. Cleveland, OH 44114 **United States**

5090A88H02

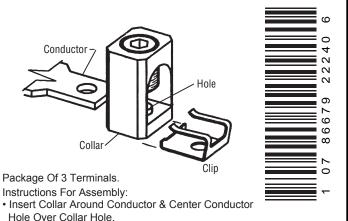
Effective March 2012

Terminal Kit

Cat. Number - 3TA225FD Style No. - 624B100G22 Quantity - 1

Around Bottom of Collar.

AI7Cu Wire Range: 4 - 4/0 Metric Wire Range: 25 - 95 mm² Torque: 120 lb-in (13.6 Nm)



• Install Clip with Legs on Top of Conductor & Snap Its End

· CAUTION: Assemble As Shown. Collar Must Surround

Conductor & Clip Leas Must Be On Top Of Conductor.

FATON

Series C Circuit Breaker Accessory

For F - Frame

United States 5090A88H02

Eaton Corporation

Electrical Sector

1111 Superior Ave.

Cleveland, OH

44114

Effective March 2012

Terminal Kit

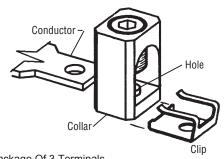
Cat. Number - 3TA225FD Style No. - 624B100G22 Quantity - 1

Torque: 120 lb-in (13.6 Nm)

AI7Cu

Wire Range: 4 - 4/0

Metric Wire Range: 25 - 95 mm²



Package Of 3 Terminals. Instructions For Assembly:

- Insert Collar Around Conductor & Center Conductor Hole Over Collar Hole.
- Install Clip with Legs on Top of Conductor & Snap Its End Around Bottom of Collar.
- CAUTION: Assemble As Shown. Collar Must Surround Conductor & Clip Leas Must Be On Top Of Conductor.