1473250-1 ✓ ACTIVE

MQS

TE Internal #: 1473250-1

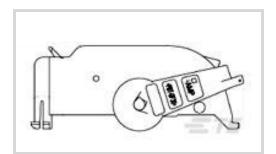
MQS, Automotive Connector Caps & Covers, Cover Assembly, Cable Exit Angle 90° (Right Angle), With, Black, PBT GF, Wire-to-

Device / Wire-to-Board

View on TE.com >



Connectors > Automotive Connectors > Connector Accessories > Connector Caps & Covers



Protection & Strain Relief Accessory Type: Cover Assembly

Cable Exit Angle: 90° (Right Angle)

Strain Relief: With

Primary Product Color: Black
Primary Product Material: PBT GF

Features

Product Type Features	
Protection & Strain Relief Accessory Type	Cover Assembly
Connector System	Wire-to-Board, Wire-to-Device
Sealable	Yes
Configuration Features	
Number of Positions	81
Body Features	
Cable Exit Angle	90° (Right Angle)
Primary Product Color	Black
Primary Product Material	PBT GF
Mechanical Attachment	
Strain Relief	With
Usage Conditions	
Operating Temperature (Max)	70 °C, 75 °C, 80 °C, 85 °C, 90 °C, 100 °C, 105 °C, 110 °C, 120 °C[158 °F][167 °F][176 °F][185 °F][194 °F][212 °F][221 °F][230 °F][248 °F]
Operating Temperature Range	-40 - 120 °C[-40 - 248 °F]

70

Packaging Features

Packaging Quantity



Packaging Method	Bag

Product Compliance

For compliance documentation, visit the product page on TE.com>

EU RoHS Directive 2011/65/EU	Compliant
EU ELV Directive 2000/53/EC	Compliant
China RoHS 2 Directive MIIT Order No 32, 2016	No Restricted Materials Above Threshold
EU REACH Regulation (EC) No. 1907/2006	Current ECHA Candidate List: JUN 2020 (209) Candidate List Declared Against: JUN 2020 (209) Does not contain REACH SVHC
Halogen Content	Low Halogen - Br, Cl, F, I < 900 ppm per homogenous material. Also BFR/CFR/PVC Free
Solder Process Capability	Not applicable for solder process capability

Product Compliance Disclaimer

This information is provided based on reasonable inquiry of our suppliers and represents our current actual knowledge based on the information they provided. This information is subject to change. The part numbers that TE has identified as EU RoHS compliant have a maximum concentration of 0.1% by weight in homogenous materials for lead, hexavalent chromium, mercury, PBB, PBDE, DBP, BBP, DEHP, DIBP, and 0.01% for cadmium, or qualify for an exemption to these limits as defined in the Annexes of Directive 2011/65/EU (RoHS2). Finished electrical and electronic equipment products will be CE marked as required by Directive 2011/65/EU. Components may not be CE marked. Additionally, the part numbers that TE has identified as EU ELV compliant have a maximum concentration of 0.1% by weight in homogenous materials for lead, hexavalent chromium, and mercury, and 0.01% for cadmium, or qualify for an exemption to these limits as defined in the Annexes of Directive 2000/53/EC (ELV). Regarding the REACH Regulation, the information TE provides on SVHC in articles for this part number is based on the latest European Chemicals Agency (ECHA) 'Guidance on requirements for substances in articles' posted at this URL: https://echa.europa.eu/guidance-documents/guidance-on-reach

Compatible Parts





Also in the Series | MQS






Automotive Connector Caps & Covers (132)



Automotive Connector EMC Shielding



Automotive Connector Locks & Position Assurance(29)



Automotive Headers(217)



Automotive Housings(500)



Automotive Seals & Cavity Plugs(27)



Automotive Terminals(99)



Data Connectivity Headers(1)

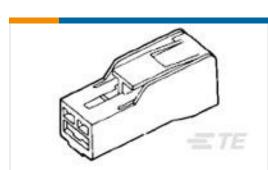


Insertion & Extraction Tools(46)



Other Automotive Connector Accessories(13)

Customers Also Bought



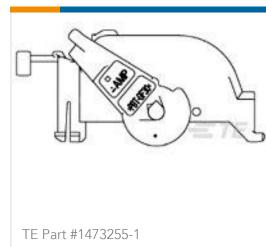
TE Part #172320-2 POSITIVE LOCK 250 (6.3 MM) HOUSING



TE Part #1473252-1 MQS, CONNECTOR HOUSING



TE Part #964273-2
TIMER, RECEPTACLE AND TAB



TE Part #1473255-1 MQS 40P LEVER(L) ASSY





TE Part #368388-1 MQS RETAINER HSG FOR 40P



TE Part #368382-1 MQS RETAINER HSG FOR 81P



Documents



Product Drawings

MQS 81P LEVER(L) ASSY

English

CAD Files

3D PDF

3D

Customer View Model

ENG_CVM_CVM_1473250-1_A.2d_dxf.zip

English

Customer View Model

ENG_CVM_CVM_1473250-1_A.3d_igs.zip

English

Customer View Model

ENG_CVM_CVM_1473250-1_A.3d_stp.zip

English

By downloading the CAD file I accept and agree to the **Terms and Conditions** of use

Product Specifications

Application Specification

English

Application Specification

English

Instruction Sheets

Instruction Sheet (non U.S.)

English

Instruction Sheet (non U.S.)

Japanese

UNSEALED GET/MCP 81/40 SLIDER LEVER TYPE CONNECTOR

Japanese

Instruction Sheet (non U.S.)

Japanese