SIEMENS

Item: HR21A, HR22A

R Fuse Kit

For use with: 30 OR 60 AMP GENERAL DUTY, VBII SAFETY SWITCH, SERIES "A"

Installation Instructions

Hazardous Voltage.

this device is turned on.

Peligro

Desenergice totalmente el equipo antes de

barreras y cubierta antes de energizar el

instalar o darle servicio. Reemplace todas las

Puede causar la muerte o lesiones graves

Tensión peligrosa.

interruptor.

Danger

Tension dangereuse.

Danger de mort ou risque de blessures graves. Mettre hors tension et cadenasser l'alimentation avant d'intervenir sur cet appareil. Remettre tous les couvercles en place avant de remettre cet appareil sous tension.

Use only with Siemens certified components.

Will cause death or serious injury.

equipment before working on this device.

Replace all covers before power supplying

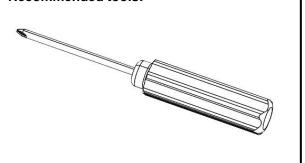
Turn off and lock out all power supplying this

Danger

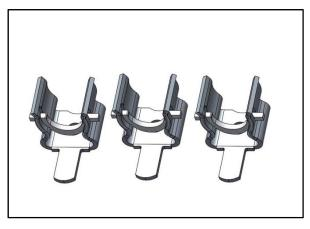
NOTE - These instructions do not purport to cover all details or variations in equipment, or to provide for every possible contingency to be met in connection with installation, operation or maintenance. Should further information be desired or should particular problems arise, which are not covered sufficiently for the purchaser's purposes, the matter should be referred to the local Siemens sales office. The contents of this instruction manual shall not become part of or modify any prior or existing agreement, commitment or relationship. The sales contract contains the entire obligation of Siemens. The warranty contained in the contract between the parties is the sole warranty of Siemens. Any statements contained herein do not create new warranties or modify the existing warranty.

TRADEMARKS - Unless otherwise noted, all names identified by ® are registered trademarks of Siemens AG or Siemens Industry, Inc. The remaining trademarks in this publication may be trademarks whose use by third parties for their own purposes could violate the rights of the owner.

Recommended tools:



Catalog No.: HR21A 30A 240V



Catalog No.: HR22A 60A 240V



🛕 Danger



Danger Danger Hazardous Voltage. Will cause death or serious injury. Turn off and lock out all power supplying this

equipment before working on this device.

Replace all covers before power supplying

Tensión peligrosa.

Puede causar la muerte o lesiones graves Desenergice totalmente el equipo antes de instalar o darle servicio. Reemplace todas las barreras y cubierta antes de energizar el interruptor.

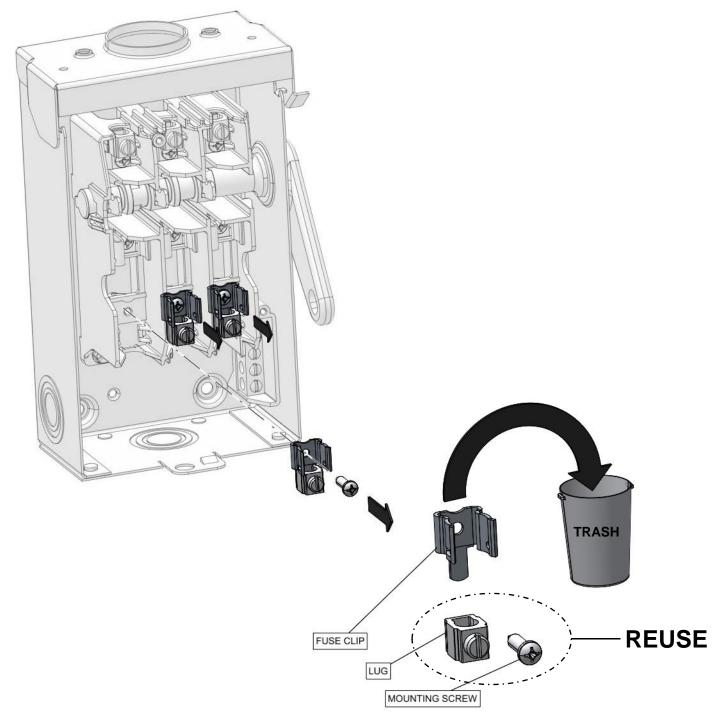
Peligro

Tension dangereuse. Danger de mort ou risque de blessures graves. Mettre hors tension et cadenasser l'alimentation avant d'intervenir sur cet appareil. Remettre tous les couvercles en place avant de remettre cet appareil sous tension.

- 1. Prepare safety switch for R Fuse Kit installation.
 - Turn OFF and lock out all power supplying this device before working on the device.
 - Turn OFF the safety switch.

this device is turned on.

2. Remove and discard factory installed, load side fuse clips.



Technical Support:

Toll Free: 1-800-241-4453

Internet: www.usa.siemens.com/powerdistribution



🛕 Danger

Hazardous Voltage.

this device is turned on.

Peligro

Tensión peligrosa.

Will cause death or serious injury. Puede causar la muerte o lesiones graves Turn off and lock out all power supplying this Desenergice totalmente el equipo antes de equipment before working on this device. Replace all covers before power supplying instalar o darle servicio. Reemplace todas las barreras y cubierta antes de energizar el interruptor

Danger \wedge

Tension dangereuse.

Danger de mort ou risque de blessures graves. Mettre hors tension et cadenasser l'alimentation avant d'intervenir sur cet appareil. Remettre tous les couvercles en place avant de remettre cet appareil sous tension.

Install new fuse clip assemblies from kit. 3.



Technical Support:

Toll Free: 1-800-241-4453

Internet: www.usa.siemens.com/powerdistribution