a PennEngineering® Company





1186 Series

- Typical use is 3 to 2 wire grounding adapters and piggy-back current taps.
- Narrow at female end to allow for use of stronger mold loading pins.
- Female end is a wiping contact.
- 1.59" (40,4 mm) overall length.
- Available in bulk only.
- For less costly Padded version see **1189 Series** on page 8-57.
- DFARS Compliant

1186-C Series

- Same as 1186 Series except conductor has crimpng ears.
- Features a notched blade for high temperature pull-out requirements.
- Available in both bulk and strip form.
- For lower cost Padded version see page 8-57.
- DFARS Compliant





Heyco® Male/Female Combination Terminals -27 Gauge

Full Thickness Combination Blades - .058" Mold Line Thickness

For Hevco's complete line of Full Thickness Blades, see pages 8-31 thru 8-34.

PART DATA				PART NO.		APPLICATION TOOLING*			
Overall Length in.	Туре	Width in.	Material	Non- polarized	Polarized	Die**	Feeds	Crimp Punch	Anvil
1186 Series - Flat Blades									
	Blade	.250	Brass	6305	-				
1.59	Blade	.313	Brass	-	6313 [†]	-	Bulk	-	-
	Neutral	.250	Brass	-	6314 [†]				
1186-C Series - Flat Blades with Crimp									
	Blade	.250	Brass	6304	-	-	Bulk	-	-
1 50				6306	-	6306SXX5	Left to		

6310#

6310SXX5

* Use the Heyco Standard Applicator Die (indicated by "S" in the Die Part No.), page 8-59.

Brass

Brass

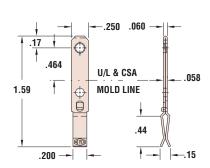
** "XX" represents Wire Gauge. Please specify Wire Gauge when ordering.

.250

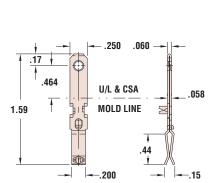
† Parts are not UL Recognized and must be purchased together in equal quantities.

Blade

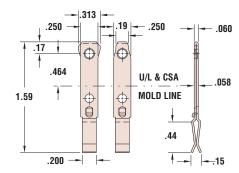
Neutral



6305



6304 (bulk) & 6306 (strip)

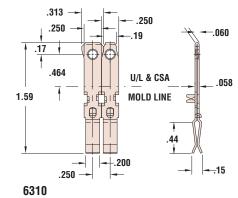


021C

019C

Right

6313 & 6314 (must be purchased together)





Material Certifications

Alloy 260 Brass (70% Cu, 30% Zn. Higher Cu content resists dezincification) Recognized Component under UL File E164169

^{††} Polorized pair in strip form, not UL Recognized.