

DESCRIPTION

Compact 60W General-Purpose LED Flood Light | 120–277V Input | 3000–5000K | Bronze Housing | Multiple Mounting Options

APPLICATION

Building Mount or Ground Mount for outdoor illumination (landscapes, display signage, loading docks, building façades, pathways, parking areas, and other general site lighting requirements)





PRODUCT FEATURES

- Uniform, wide flood design (NEMA 7h × 7w distribution pattern)
- Heavy-duty, die cast aluminum housing featuring built-in glare visor and tempered glass lens
- Powered by Keystone 0–10V dimming LED drivers
- Keystone Color Select Technology: Adjustable CCT (3000K, 4000K, or 5000K)
- Built-in dusk-to-dawn photocell behind translucent 3/4" threaded plug with anti-yellowing agent
- Heavy-duty 1/2" knuckle mount with 90° adjustment and yoke mount options included
- Ambient operating temperature: -20°C/-4°F to 45°C/113°F
- UL listed for wet locations, IP65
- 0–10V dimming, 10% min
- Power Factor: >0.95
- THD: <20%
- LED chip lifetime: L70 >100,000 hrs @ 25°C/77°F ambient fixture temp
- Meets FCC Part 15, Part B, Class A standards for conducted and radiated emissions

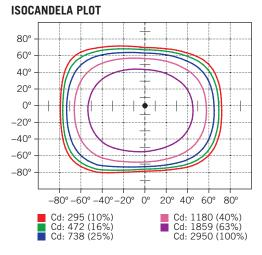
ELECTRICAL SPECIFICATIONS

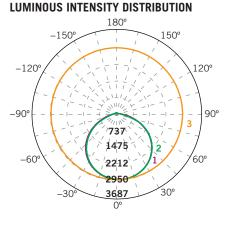
Catalog Number	Wattage	Lumens	Dimming	CCT*	Efficacy	CRI	Housing Color	Mounting	Input Voltage	Rated Life	Legacy Equivalent
KT-FLED60-R1A-UNV-8CSB-VDIM 60W		7320 lm	0-10V	3000K	122 lm/W	>80) Bronze		uckle 120-277V	50,000 hrs	250W MH
		8580 Im		4000K	143 lm/W						
		8040 Im		5000K	134 lm/W			or yoke			

* Color Uniformity: CCT (Correlated Color Temperature) range as per guidelines outlined in ANSI C78.377-2017



PHOTOMETRIC SPECIFICATIONS





Average diffuse angle (50%): **114.9° 1 Violet** CO-C180 **2 Green** C90-C270 **3 Orange** G2 Unit: cd

FLUX DISTRIBUTION

Zone	Lumens	% Luminaire	
Forward Light	4,171 lm	50.8%	
0°-30°	1,159 lm	14.1%	
30°-60°	2,300 lm	28.0%	
60°-80°	699 lm	8.5%	
80°-90°	14 Im	0.2%	
Back Light	3,981 lm	48.4%	
0°-30°	1,146 lm	13.9%	
30°-60°	2,200 lm	26.8%	
60°-80°	624 Im	7.6%	
80°-90°	11 lm	0.1%	
Up Light	65 lm	0.8%	
90°-100°	3 Im	0.0%	
100°-180°	61 lm	0.7%	
BUG* Rating			

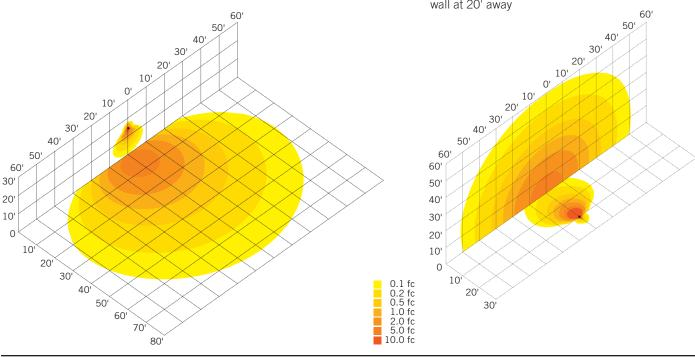
BUG* Rating		
Asymmetrical Luminare Types		
Type I, II, III, IV B3 U2 G2		
Quadrilateral Symmetrical Luminare Types		
Type V, Area Light	B3 U2 G1	

* Backlight, Uplight, Glare

LIGHT DISTRIBUTION PATTERNS (Isometric view from above) Building exterior mounted at 15',

30° below horizontal

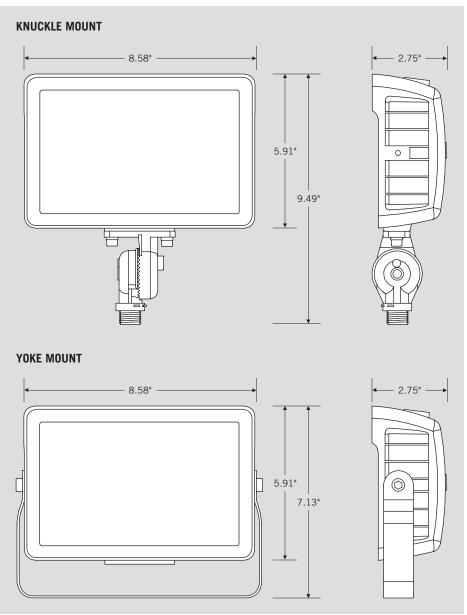
Ground mounted at 6" above ground, 10° above horizontal, shining towards building exterior wall at 20' away



Keystone Technologies • Philadelphia PA • Phone (800) 464-2680 • www.keystonetech.com Specifications subject to change. Last revised on 06.02.20



PHYSICAL SPECIFICATIONS





GENERAL SETUP INSTRUCTIONS

GENERAL WIRING DIAGRAM



Caution: Before installing, make certain that AC power to the fixture is off.

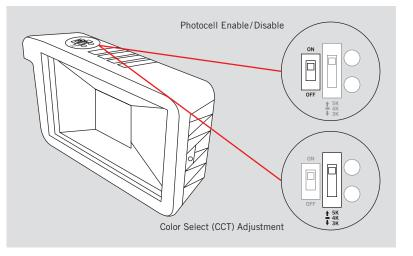
Caution: The electrical rating of this product is 120–277V. Installer must confirm that there is 120–277V at the fixture before installation.

PHOTOCELL ENABLE/DISABLE

This fixture is equipped with a dusk-to-dawn photocell behind the translucent knock-out (KO) cover. Adjust the dip switch to enable (ON) or disable (OFF) the photocell function (see illustrations to the right). Fixture comes preset with photocell enabled unless otherwise noted.

COLOR SELECT (CCT) ADJUSTMENT

This fixture is equipped with Color Select technology. There is an adjustable dip switch behind the translucent knock-out (KO) cover to change CCT between 5000K, 4000K, and 3000K (see illustrations to the right). Fixture comes preset at 5000K unless otherwise noted.



ACCESSORIES (SOLD SEPARATELY)

Catalog	Number	Description
KT-FLED	-SM-1-KIT	Flood Light Wall Mount Kit
KT-FLE	D-RC-4-W	4" Round Flood Light Junction Box Cover, White
KT-FL	ED-RC-4	4" Round Flood Light Junction Box Cover, Bronze



ORDERING INFORMATION

ORDER CODE	PACK QTY.	ITEM STATUS
KT-FLED60-R1A-UNV-8CSB-VDIM	1	Quick Ship

CATALOG NUMBER BREAKDOWN

KT-FLED60-R1A-UNV-8CSB-VDIM

- **1** Keystone Technologies
- 2 Fixture Type
- 3 LED Lamp
- 4 Max Wattage
- 5 Shape
- 6 Style
- 7 Distribution
- 8 Mounting
- 9 CRI
- 10 Color
- 11 Color Select Designation
- 12 Dimming
- 13 Housing Color

2 Fixture Type

F	Flood
WP	Wallpack
7 Distribution	

А	Wide (7×7)
В	Narrow
С	TBD Very Narrow

8 Mounting UNV Universal SF Slip Fitter KNL 1/2" Knuckle

11 Color Select Designation

3500K, 4000K, 5000K

3000K, 4000K, 5000K 3000K, 3500K, 4000K, 5000K

TBD

Rectangular

5 Shape

R

С

Α

В

С D

XFiT

Circular 2 Full-Cutoff 9 CRI 8 >80 9 >90

6 Style

1

Non-Cutoff

13

10 Color

40	4000K	
50	5000K	
CS	Color Select	

0-10V

12 Dimming

VDIM

i i i i i i i i i i i i i i i i i i i		
	Bronze	
В	Black	
w	White	

13 Housing Color

	3
	Bronze
В	Black
W	White