# Stonco by (s) ignify

### Site & Area

Area light





The Stonco Area light features energy saving LED technology ideal for pole mounted area lighting applications. The Area light is available with Type 3, 4 and 5 distributions in three lumen packages, providing up to 22,000 lumens.

Project:		
Location:		
Cat.No:		
Туре:		
Notes:		

#### **Ordering guide**

#### Example: AL-150-NW-G2-AR-3-8-FAWS-TLRD3-BZ

Luminaire AL	Wattage	LED Color-Generation	Mounting AR	Distribution	Voltage 8	Dimming Controls FAWS	Controls	Electrical Controls TLRD3	Finish  BZ
AL Area Light	150 150W	<b>NW-G2</b> Neutral White, 4000K, 70 CRI, Generation 2	<b>AR</b> <sup>1</sup> Arm mounting	<ul><li>3 Type 3</li><li>4 Type 4</li><li>5 Type 5</li></ul>	8 120-277 Volts	FAWS Field Adjustable Wattage Selector	IMRI Bi-level motion response	TLRD3 Receptacle 3 Pin with shorting cap	

<sup>1.</sup> Mounts to a square pole.

#### **Accessories**

AL-SF-G2-BZ Slip Fitter Mounting Accessory





## AL70/AL150 LED Area light

#### **Specifications**

#### Housing

Aluminum die-cast housing with attachable arm, made of low copper die cast aluminum alloy for high resistance to corrosion. Luminaire housing is rated to IP65, tested in accordance to Section 9 of IEC 60598-1.

#### **IP Rating**

LED light engine rated IP66. Driver compartment rated to IP65.

#### **Vibration Resistance**

Luminaire is tested and rated 1.5G over 100,000 cycles conforming to standards set forth by ANSI C136.31-2010. Testing includes vibration to 1.5G acceleration in three axes, all performed on the same luminaire.

#### **Electrical**

Driver efficiency (>90% at full load).

Available in 120-277V. IP66 compliant driver. RoHS compliant. Surge protector standard. 10KA per ANSI/IEEE C62.41.2. Each luminaire includes a 3-pin twist lock receptacle and shorting cap.

#### **LED Board and Array**

224 or 336 LEDs. Color temperature 4000K, +/-250K. Minimum CRI of 70. Metal core substrate.

#### **Optical System**

Type 3, 4, and 5 distributions available.

#### **LED Thermal Management**

The sleek profile with optimized surface area and minimum use of heat fines, allows the one piece housing to provide excellent convection heat transfer thermal management critical to long LED system life.

#### Twist Lock Receptacle

Twist Lock Receptacle with 3 pins can be used with a twistlock photoelectric cell or a shorting cap.

#### **Dimming Control Options**

Field Adjustable Wattage Selector (FAWS):
Luminaire equipped with the ability to manually adjust the wattage in the field to reduce total luminaire lumen output and light levels. Comes pre-set to the highest position at the lumen output selected. Use chart below to estimate reduction in lumen output desired. Cannot be used with other control options or motion response.


FAWS Position	% of Typical Lumen Output	Wattage Output		
	AL70			
1	100%	71W		
2	88%	63W		
3	78%	55W		
4	66%	46W		
	AL150			
1	100%	142W		
2	90%	126W		
3	81%	112W		
4	71%	96W		

#### Infrared Motion Response

Motion Response module is mounted integral to luminaire factory pre-programmed to 50% dimming. Motion Sensor is set/operates in the following fashion:

The motion sensor is set to a constant 50%. When motion is detected by the PIR sensor, the luminaire returns to full power/light output. Dimming on low is factory set to 50% with 5 minutes default in "full power" prior to dimming back to low.

When no motion is detected for 5 minutes, the motion response system reduces the wattage by 50%, to 50% of the normal constant wattage reducing the light level. NOTE: Daylight sensing is not activated with this sensor. See chart for approximate detection patterns.





L3: 360° Coverage

#### Mounting

Standard luminaire arm mounts to square poles.

#### **Energy Saving Benefits**

System efficacy up to 172lms/W with significant energy savings over Pulse Start Metal Halide luminaires.

#### Listings

UL/cUL listed to the UL 1598 standard, suitable for Wet Locations. Suitable for use in ambient from  $-40^{\circ}$  to  $40^{\circ}$ C ( $-40^{\circ}$  to  $104^{\circ}$ F).

All product configurations are DesignLights Consortium® qualified.

#### Finish

Each luminaire receives a fade and abrasion resistant, electrostatically applied, thermally cured, triglycidal isocyanurate (TGIC) textured polyester powdercoat finish. Standard color is bronze (BZ).

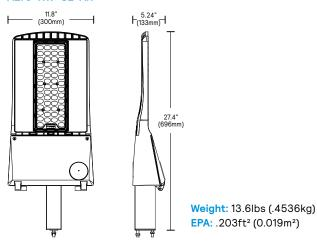
#### **Limited Warranty**

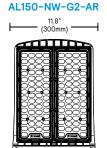
Luminaires, LED arrays, and drivers are all covered by a 5-year limited warranty. See <u>signify.com/</u> <u>warranties</u> for details.

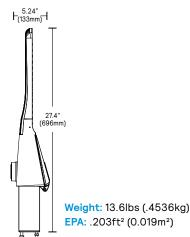
## AL70/AL150 LED Area light

#### **Dimensions**

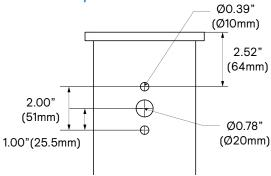
#### AL70-NW-G2-AR







#### **Pole Drill Template**



#### **LED Wattage and Lumen Values**

		LED Current (mA)	Color Temp.	Average System Watts	Type 3			Type 4			Type 5		
Ordering Code	Total LEDs				Lumen Output	BUG Rating	Efficacy (LPW)	Lumen Output	BUG Rating	Efficacy (LPW)	Lumen Output	BUG Rating	Efficacy (LPW)
AL70-NW-G2-AR-x	224	394	4000	46	7609	B2-U0-G2	164	7968	B2-U0-G2	172	7772	B2-U0-G1	168
AL70-NW-G2-AR-x	224	463	4000	55	8919	B2-U0-G2	162	9340	B2-U0-G2	169	9110	B3-U0-G1	165
AL70-NW-G2-AR-x	224	528	4000	63	10118	B2-U0-G2	161	10596	B2-U0-G2	169	10334	B3-U0-G1	165
AL70-NW-G2-AR-x	224	604	4000	71	11451	B3-U0-G3	161	11991	B3-U0-G2	168	11696	B3-U0-G1	164
AL150-NW-G2-AR-x	336	926	4000	96	15234	B3-U0-G3	159	15953	B3-U0-G3	166	15560	B3-U0-G1	162
AL150-NW-G2-AR-x	336	1078	4000	112	17500	B3-U0-G3	157	18325	B3-U0-G3	164	17874	B4-U0-G2	160
AL150-NW-G2-AR-x	336	1202	4000	126	19387	B3-U0-G3	154	20301	B3-U0-G3	162	19801	B4-U0-G2	158
AL150-NW-G2-AR-x	336	1359	4000	142	21572	B3-U0-G3	152	22590	B3-U0-G3	159	22033	B4-U0-G2	155

Values from photometric tests performed in accordance with IESNA LM-79 and are representative of the configurations shown.

Actual performance may vary due to installation and environmental variables, LED and driver tolerances, and field measurement considerations. It is highly recommended to confirm performance with a photometric layout.

NOTE: Some data may be scaled based on tests of similar (but not identical) luminaires. Contact factory for configurations not shown. FAWS allows the customer to adjust the lumen output and wattage to meet their application requirements

## AL70/AL150 LED Area light

#### **Predicted Lumen Depreciation Data**

Predicted performance derived from LED manufacturer's data and engineering design estimates, based on IESNA LM-80 methodology. Actual experience may vary due to field application conditions.  $L_{70}$  is the predicted time when LED performance depreciates to 70% of initial lumen output. Calculated per IESNA TM 21-11. Published  $L_{70}$  hours limited to 6 times actual LED test hours.

Ambient Temp °C	LED Current	System Current	Calculated L <sub>70</sub> hrs <sup>1,2</sup>	L <sub>70</sub> per TM21 <sup>2,3</sup>	Lumen Maintenance @ 50,000 hrs
25 °C	40mA	1359mA	>100,000	>54,000	94%

- 1. Predicted performance derived from LED manufacturer's data and engineering design estimates, based on IESNA LM-80 methodology. Actual experience may vary due to field application conditions.
- 2.  $L_{70}$  is the predicted time when LED performance depreciates to 70% of initial lumen output.
- 3. Calculated per IESNA TM 21-11. Published  $L_{70}$  hours limited to 6 times actual LED test hours.

The information presented in this document is not intended as any commercial offer and does not form part of any quotation or contract.



© 2020 Signify Holding. All rights reserved. This document contains information relating to the product portfolio of Signify which information may be subject to change. No representation or warranty as to the accuracy or completeness of the information included herein is given and any liability for any action in reliance thereor is disclaimed. All trademarks are owned by Signify Holding or their respective owners. Signify North America Corporation 200 Franklin Square Drive, Somerset, NJ 08873 Telephone 855-486-2216 signify Canada Ltd. 181 Hillmount Road, Markham, ON, Canada L6C 2S3 Telephone 800-668-9008