# 10 x 38 mm Modular fuse holders



## **Product description**

Eaton's Bussmann® series 10 x 38 mm modular fuse holders provide more space for cabling thanks to their compact design and are suitable for most applications including photovoltaic.

#### **Features**

- Colour coded for simple visual identification: yellow for PV (1000 V d.c.), red for IEC (690 V a.c.) and black for UL (600 V a.c./V d.c.) applications
- CHPV models, with 1000 V d.c. rating for use with solar gPV fuse links are suitable for photovoltaic applications of any size
- Tested to a wide range of standards: IEC, cULus, CCC, CSA and UR allowing for use across global applications
- World class footprint smaller than any other modular fuse holders, reducing installation space required
- Toolless DIN-Rail mounting, improves ease of use and reduces installation time and costs
- Rated for use with 75°C or 90°C wire, fine stranded wire, spade terminals and with comb-bus bars. Use any higher temperature rated wire with appropriate derating.



#### Catalogue symbol:

See table below

#### **Technical data:**

Rated voltage and current: see table below Terminal size: 1 to 25mm² (#18 to #4)
Torque rating: IEC only: 2.5N•m maximum

UL only: 3.4N•m (30Lb-ln) maximum Flammability ratings: UL94V0, self-extinguishing Storage and operating temperature range:

-20°C to +90°C (indicating) -20°C to +120°C (non-indicating)

# Standards/Approvals:

- · IEC 60269-1 and 60269-2
- · UL File E14853, guide IZLT Listed, IZLT2 Recognised
- · CSA File 47235
  - CHPV and CHM Class 6225-30
  - CHCC Class 6225-01
- · CCC

# Pack quantity

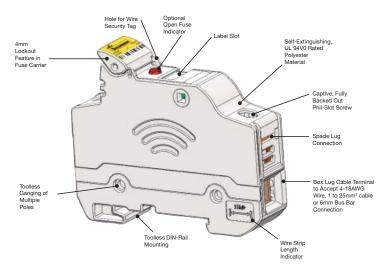
1-pole: 122-pole: 63-pole: 44-pole: 3

### Table 1. Technical data

	Catalogue Number						Rated	Eaton's Bussmann
Series & size	With indicator	Without Indicator	Rated voltage and rated current	Agency Markings	Number of poles	Terminal rating	breaking capacity	series fuse links
CHM 10x38 & midget	CHM1DIU	CHM1DU	IEC 690 VAC / 32 A UL 600 VAC / 30 A	IEC 60269-2, UR, CSA, CCC	1	IEC: 1 to 25mm <sup>2</sup>	IEC 120 kA rms sym	IEC C10 Series
CHM 10x38 & midget	CHM2DIU	CHM2DU	IEC 690 VAC / 32 A UL 600 VAC / 30 A	IEC 60269-2, UR, CSA, CCC	2	70°C PVC/ Copper cable solid.	UL 200 kA rms sym	UL: FNQ, KLM, FNM, KTK, BAF, FWA, PVM, AGU,
CHM 10x38 & midget	CHM3DIU	CHM3DU	IEC 690 VAC / 32 A UL 600 VAC / 30 A	IEC 60269-2, UR, CSA, CCC	3	stranded, fine	CCC 100kA rms	BAN, FWC
CHM 10x38 & midget	CHM4DIU	CHM4DU	IEC 690 VAC / 32 A UL 600 VAC / 30 A	IEC 60269-2, UR, CSA, CCC	4	stranded, Spade lug, comb bus	sym	
CHM 10x38 & midget	CHM1DNIU	CHM1DNU	IEC 690 VAC / 32 A UL 600 VAC / 30 A	IEC 60269-2	2: 1-pole + 1 neutral	bar, single and dual		
CHM 10x38 & midget	CHM3DNIU	CHM3DNU	IEC 690 VAC / 32 A UL 600 VAC / 30 A	IEC 60269-2	4: 3-pole + 1 neutral			
CHM 10x38 & midget	CHM1DI-48U	N/A	IEC 48 VDC / 32 A UL 48 VDC / 30 A	IEC 60269-2, UR, CSA, CCC	1			
CHM 10x38 & midget	N/A	CHM1DNXU	IEC 690 VAC / 32 A	IEC 60269-2	1 neutral		N/A	N/A
CHPV Photovoltaic	CHPV1IU	CHPV1U	IEC 1000 VDC / 32 A UL 1000 VDC / 30 A	IEC 60269-1, UR, CSA, CCC UL4248-18	1	-	33kA	Solar PV series PVM, PV-A10F
CHPV Photovoltaic	CHPV2IU	CHPV2U			2		33kA	
CHCC Class CC	CHCC1DIU	CHCC1DU	UL 600 VAC / VDC 30 A	UL, CSA, CCC	1	Cable 75°C	200 kA rms sym	LP-CC, FNQ-R,
CHCC Class CC	CHCC2DIU	CHCC2DU	UL 600 VAC / VDC 30 A	UL, CSA, CCC	2	and 90°C Cu Cable	200 kA rms sym	KTK-R
CHCC Class CC	CHCC3DIU	CHCC3DU	UL 600 VAC / VDC 30 A	UL, CSA, CCC	3	od odbio	200 kA rms sym	
CHCC Class CC	N/A	CHCC1DI-48U	UL 48 VDC / 30 A	UL, CSA, CCC	1		200 kA rms sym	

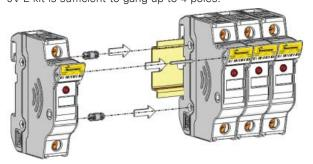
# 10 x 38 mm Modular fuse holders

### **Features**

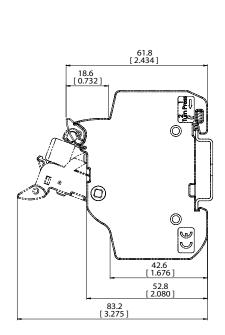


# Multi-Pole ganging

Use multi-pole connection kit part number JV-L to gang multiple poles together. JV-L kit is sufficient to gang up to 4 poles.



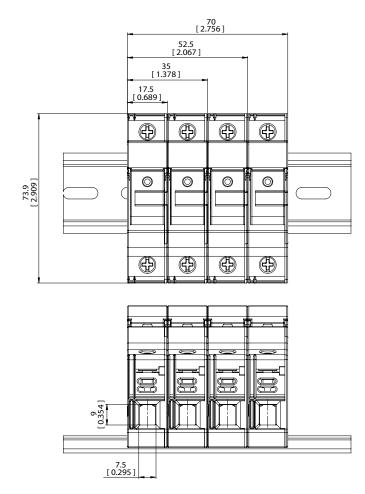
#### Dimensional data - mm (in)



#### **Removing instructions**

1 Press down on top of DIN-Rail





**Eaton** EMEA Headquarters Route de la Longeraie 7 1110 Morges, Switzerland

Eaton Electrical Products Limited Melton Road Burton-on-the-Wolds Leicestershire, LE12 5TH United Kingdom

© 2017 Eaton All Rights Reserved PDF Only Publication No. 720147 October 2017 Changes to the products, to the information contained in this document, and to prices are reserved; so are errors and omissions.
Only order confirmations and technical documentation by Eaton is binding. Photos and pictures also do not warrant a specific layout or functionality. Their use in whatever form is subject to prior approval by Eaton. The same applies to Trademarks (especially Eaton, Moeller, and Cutler-Hammer). The Terms and Conditions of Eaton apply, as referenced on Eaton Internet pages and Eaton order confirmations.

Eaton is a registered trademark.

All other trademarks are property of their respective owners.

